

# 136" LED ALL-IN-ONE DISPLAY





# EXTRAORDINARY AUDIO-VISUAL

Create the ultimate immersive AV experience for your boardroom or office space with the Hisense All-In-One LED display. Equipped with Hisense's unique ASIC picture quality solution for precision dimming, it controls each LED pixel to accurately express brightness and chromaticity information. Delivering vivid detail and unrivalled colour depth, the All-in-one 136" LED display will provide finishing touch to any quality meeting space.

Learn More: www.hisense-b2b.com | Contact Us: sales@hisense-b2b.com



Linkedin: @Hisense B2B Europe | @Hisense B2B USA | @Hisense B2B MENA | @Hisense B2B Indonesia | @Hisense B2B South Africa

# **136" LED ALL-IN-ONE DISPLAY**

## HAIO136DE





#### **Ultra Picture Quality Chip**

Relying on Hisense's super picture quality chip, supported by powerful algorithms, colour enhancement, multi-grayscale correction, MEMC, HDR, SR super resolution four major picture quality technologies, the picture quality is more detailed and vivid.



#### **Smart Display**

Automatically adjust the brightness of the LED all-in-one screen according to the environment. Automatic all-round monitoring of the screen status. Up to three intelligent screen casting methods.



#### **Stereo Surround Sound**

Equipped with 60W built in speakers, Dolby & DTS audio dual decoding, impactful bass and crisp treble to create a truly immersive stereo surround sound.



#### Flexibility

Supporting VisionInfo which provides the capability to control and manage devices through cloud-based systems, enabling end-to-end device management and control.



#### **Energy Saving**

With our efficient power supply and 3-in-1 minimalist ASIC architecture, along with common-negative driver and super energy-saving algorithms, we have significantly reduced energy consumption, aiding in minimizing environmental impact. Additionally, our advanced technology allows us to maintain a maximum temperature of 40°C for the screen body, ensuring users enjoy a comfortable and safe experience when close to the screen. This not only enhances user comfort but also prolongs the display's lifespan. Overall, our commitment to innovation and sustainability enables us to create a high-performance display solution that prioritizes energy efficiency and user comfort.



### **Smart Screen Casting**

Up to three intelligent screen casting methods. Rapid screen transmission via Dongle, support 4 split screen. Android phone NFC a touch cast screen, cell phone WPS sweep cast screen.



#### **Smart Detection**

Automatic all-round monitoring of the screen status. Real-time monitoring and dynamic adjustment, avoid short circuit and high temperature.





# **Smart Light Sensing**

Automatically adjust the brightness of the LED all-in-one screen according to the environment to avoid the screen being too bright or too dark.





#### **Smart Calibration**

The LED modules of the Hisense All-in-One can be replaced directly, requiring only 1 minute to complete the replacement. Additionally, the display can be normalized without the need for on-site recalibration, simplifying installation and maintenance processes for a hassle-free experience.

# AI PICTURE QUALITY SOLUTION

#### HDR

With low brightness dimming capability, the Hisense Allin-One excels at revealing rich dark details. It showcases enhanced image details through richer color performance and precise brightness adjustments, elevating color levels with consistent saturation and detail. This results in a more vivid viewing experience, enhancing the enjoyment of whatever content you're watching.

#### **AI Precision Dimming**

Featuring Hisense's unique ASIC picture quality solution for precision dimming, the Hisense All-in-One supports AIPQ function. This intelligent feature identifies content and adapts to achieve optimal picture display parameters. By controlling each LED pixel to accurately express brightness and chromaticity information, it significantly enhances the brightness and contrast of large screens.







#### **Ultimate Motion**

With MEMC technology, Ultimate Motion reduces blur in fastmoving scenes, delivering crisp and clear images during fast action sequences. This smooth viewing experience immerses you fully into the scene.

#### **Bright Color Balance Technology**

The Hisense All-in-One intelligently recognizes presentation scenes and fine-tunes content contrast and clarity for optimal viewing. It ensures ultimate color purity and minimal brightness deviation, providing the best possible viewing experience and enhanced comfort.

# STEREO SURROUND SOUND



#### **Dolby & DTS Sound Dual Decoding**

Equipped with Dolby and DTS audio dual decoding, the Hisense All-in-One provides immersive stereo surround sound. This enhances the audio experience by making the bass more impactful and the treble clearer, delivering theater-grade sound quality.

▶€Dolby



#### **Hi-Fi Stereo**

Equipped with built-in 60W speakers (6x10W), the Hisense All-in-One delivers surround sound that creates a powerful, cinema-like experience, reminiscent of an IMAX theater.




# PROCESS UPGRADE



### **Simply Precise Design**

Featuring an industrial aesthetic with a minimalist integrated design, the Hisense All-in-One boasts a thin body of just 27.8mm, making it space-efficient. Its lightweight build, ultra-narrow bezel, and 95% screen-to-body ratio enhance its sleek appearance. The elegant design is complemented by a versatile wall bracket and mobile cart.



### **Quick Installation and Easy Maintenance**

Factory pre-assembled for convenience, the Hisense All-in-One can be installed within 1.5 hours by two people. It features an auto-configuration setup and allows for full front installation and maintenance, saving valuable space.

### **COB Screen Lamination**

Using the industry-leading Micro-size Flipchip COB (1 red, 1 green, 1 blue) technology, the black color ratio is as high as 98.6%. Hisense's self-developed pure black coating technology, applied to larger LED modules, can control reflectivity below 3.5%, achieving a contrast ratio of up to 40,000:1 in a 10lux environment, making the picture even brighter and more detailed. At the same time, the pure black color and low reflective characteristics of the large screen greatly reduce the impact of reflected light on the display.

## **Dynamic Energy Saving**

Dynamic energy saving & efficient cooling, compared to the conventional LED energy saving > 40%, screen temperature <40  $^{\circ}$ .

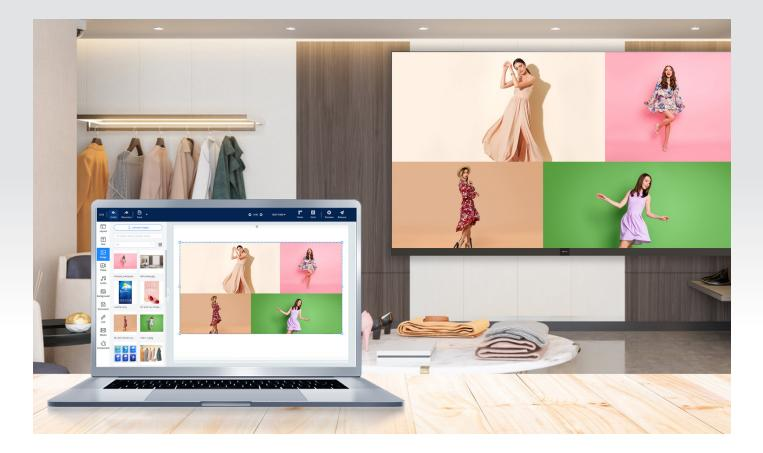


# Hisense COMMERCIAL DISPLAY

# COMMERCIAL APPLICATIONS

### VisionInfo

Fully integrated with VisionInfo, it supports Hisense's self-developed CMS and MDM control system, enabling remote control and content distribution from cloud. VisionInfo from Hisense is our cloud-based digital signage software which is flexible, cost-effective, and infinitely scalable for users. VisionInfo includes a comprehensive CMS solution and advanced remote display management features. It provides users the freedom to edit and publish content while ensuring it looks great across all displays in a system. It is a powerful, effective and easy to use tool to manage content and control your displays at anytime from anywhere.



### Education

The large-format display enhances the classroom learning experience for students. Supporting OPS devices and Windows systems, the Hisense All-in-One LED provides an ideal platform for teaching forums, delivering detailed content with clarity.

### **Conference Rooms**

The Hisense All-in-One offers a crystal-clear display, exceptional product reliability, and a lifespan exceeding 100,000 hours.







# Specifications

#### Physical

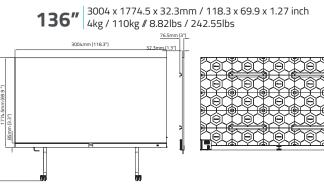
Pixel Pitch	1.5625mm
Pixel Configuration	Flip-Chip COB (1 Red, 1 Green, 1 Blue)
Screen Resolution (WxH)	1920 x 1080
Module Dimensions (WxH)	150 x 337.5mm / 5.9 x 13.3 inch
No. of Modules Per Screen (WxH)	20 x 5 (Total 100 Pcs LED Modules)
Screen Dimensions (WxHxD) *With Screen Frame	3004 x 1774.5 x 32.3mm* 118.3 x 69.9 x 1.27 inch*
Product Dimensions (With Mobile Cart) *With Screen Frame	3004 x 2439.5 x 903.7mm* 118.3 x 96.04 x 35.57 inch*
Panel/Cabinet Dimensions (WxHxD)	600 x 337.5 x 32.3mm 23.6 x 13.3 x 1.27 inch
Weight (per panel / screen)	4kg / 110kg / 8.82lbs / 242.55lbs
Pixel Density	409,600 pixels/m²
Flatness of Cabinet (mm/inch)	±0.05mm
Cabinet Material	Die-cast Aluminium
Grey Level	14 bits
Colour Gamut	>113% DCI-P3
Aspect Ratio	16:9
Service Access	Front
Optical	
Brightness (max./peak.)	1,000 / 1,600 nits
Contrast Ratio	40,000:1 @10lux
Visual Viewing Angle (HxV)	165° x 150°
Brightness Uniformity	98%
Colour Uniformity	±0.003 Cx,Cy
Processing Depth	14 bits
Colour Temp - Default (Adjustable)	6500 K (2,000 ~ 9,300 K)

#### Electrical

Power Supply Voltage	100-240V, 50/60Hz
Average Power Consumption (W/Screen)	≤760@1,000nits / ≤500@600nits
Max Power Consumption (W/Screen)	≤1900@1000nits / ≤1250@600nits
Refresh Rate	3,840Hz (typ.) / up to 7,680Hz *
WiFi	2.4G & 5G
Bluetooth	5.0
Input	HDMI(2.0) IN x3 (include 1 interal) USB2.0 x1 USB3.0 / Type-C (not full function) x1 RS-232 x1 (internal) LAN x1
Output	SPDIF x1 Audio Out x1
Operation Conditions	
Operating Temp/Humidity	0 - 40°C / 10% - 90%RH (no frost)
Channess Tennes (Ulumridity)	-20 - 40°C / 10% - 65%RH (no frost)
Storage Temp/Humidity	20 10 07 10 0 05 01 11 (10 11 05 0)
Expected LED Lifetime (typ)	100,000 Hrs

Speaker	
Built-in	10W x 6
External	3.5mm Audio external sound system connector (prior to the built-in sound system connector)
System	
05	Android 9.0
CPU	CA73*4 1.3GHz
GPU	G52 MC1
DDR	3GB
ROM	64GB
Language	Chinese / English (Default) / French / German / Spanish / Italian / Polish / Arabic / Russian
Package Solution 1 (Flight C	ase)
Packing Method	Flight case for Cabinets / Modules / Wall Bracket and Accessory
Packing Method Packaging Dimensions (WxHxD)	
-	Wall Bracket and Accessory 1005 x 2055 x 765mm 39.56 x 80.90 x 30.12 inch
Packaging Dimensions (WxHxD)	Wall Bracket and Accessory 1005 x 2055 x 765mm 39.56 x 80.90 x 30.12 inch
Packaging Dimensions (WxHxD) Net / Gross Weight (w Wall Bracket) Mobile Cart (Optional)	Wall Bracket and Accessory 1005 x 2055 x 765mm 39.56 x 80.90 x 30.12 inch 110kg / 200kg / 242.50lbs / 440.920
Packaging Dimensions (WxHxD) Net / Gross Weight (w Wall Bracket)	Wall Bracket and Accessory 1005 x 2055 x 765mm 39.56 x 80.90 x 30.12 inch 110kg / 200kg / 242.50lbs / 440.920
Packaging Dimensions (WxHxD) Net / Gross Weight (w Wall Bracket) Mobile Cart (Optional) Packaging Method	Wall Bracket and Accessory 1005 x 2055 x 765mm 39.56 x 80.90 x 30.12 inch 110kg / 200kg / 242.50lbs / 440.92l Wooden Box (For Mobile Cart) (Option 2415 x 855 x 255mm
Packaging Dimensions (WxHxD) Net / Gross Weight (w Wall Bracket) Mobile Cart (Optional) Packaging Method Packaging Dimensions (WxHxD) Net / Gross Weight Miscellaneous	Wall Bracket and Accessory 1005 x 2055 x 765mm 39.56 x 80.90 x 30.12 inch 110kg / 200kg / 242.50lbs / 440.92k Wooden Box (For Mobile Cart) (Option 2415 x 855 x 255mm 95.1 x 33.7 x 10inch 50kg / 90kg / 110.23lbs / 198.42lbs
Packaging Dimensions (WxHxD) Net / Gross Weight (w Wall Bracket) Mobile Cart (Optional) Packaging Method Packaging Dimensions (WxHxD) Net / Gross Weight Miscellaneous Curve Support (-:concave +:convex)	Wall Bracket and Accessory 1005 x 2055 x 765mm 39.56 x 80.90 x 30.12 inch 110kg / 200kg // 242.50lbs / 440.921 Wooden Box (For Mobile Cart) (Option 2415 x 855 x 255mm 95.1 x 33.7 x 10inch 50kg / 90kg // 110.23lbs / 198.42lbs Flat, Flat
Packaging Dimensions (WxHxD) Net / Gross Weight (w Wall Bracket) Mobile Cart (Optional) Packaging Method Packaging Dimensions (WxHxD) Net / Gross Weight Miscellaneous	Wall Bracket and Accessory 1005 x 2055 x 765mm 39.56 x 80.90 x 30.12 inch 110kg / 200kg / 242.50lbs / 440.92k Wooden Box (For Mobile Cart) (Option 2415 x 855 x 255mm 95.1 x 33.7 x 10inch 50kg / 90kg / 110.23lbs / 198.42lbs
Packaging Dimensions (WxHxD) Net / Gross Weight (w Wall Bracket) Mobile Cart (Optional) Packaging Method Packaging Dimensions (WxHxD) Net / Gross Weight Miscellaneous Curve Support (-:concave +:convex)	Wall Bracket and Accessory 1005 x 2055 x 765mm 39.56 x 80.90 x 30.12 inch 110kg / 200kg / 242.50lbs / 440.921 Wooden Box (For Mobile Cart) (Option 2415 x 855 x 255mm 95.1 x 33.7 x 10inch 50kg / 90kg / 110.23lbs / 198.42lbs Flat, Flat
Packaging Dimensions (WxHxD) Net / Gross Weight (w Wall Bracket) Mobile Cart (Optional) Packaging Method Packaging Dimensions (WxHxD) Net / Gross Weight Miscellaneous Curve Support (-:concave +:convex) Controller	Wall Bracket and Accessory   1005 x 2055 x 765mm   39.56 x 80.90 x 30.12 inch   110kg / 200kg // 242.50lbs / 440.92l   Wooden Box (For Mobile Cart) (Option   2415 x 855 x 255mm   95.1 x 33.7 x 10inch   50kg / 90kg // 110.23lbs / 198.42lbs   Flat, Flat   Embedded   User Manual / Remote Control /

Dimensions



\*\* Product specifications may vary per region, and specifications are subject to change. This material may include corporate names and trademarks of third parties which are the properties of the third parties respectively.

Learn More: www.hisense-b2b.com | Contact Us: sales@hisense-b2b.com



Linkedin: @Hisense B2B Europe | @Hisense B2B USA | @Hisense B2B MENA | @Hisense B2B Indonesia | @Hisense B2B South Africa